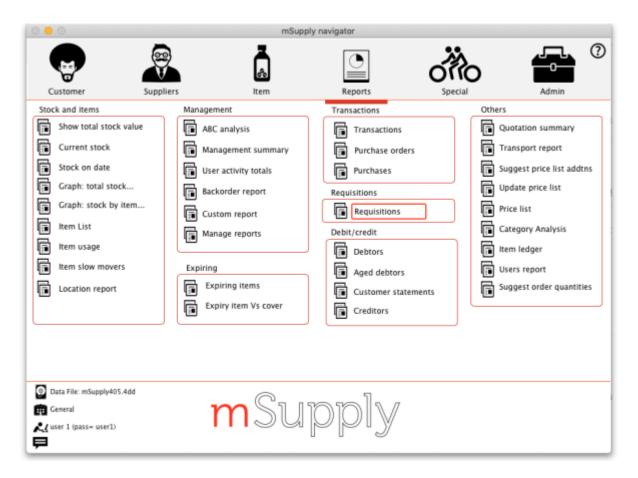
2025/06/07 10:45 1/4 13.06. Requisition reports

13.06. Requisition reports

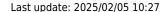
You can report on requisitions in 2 ways:

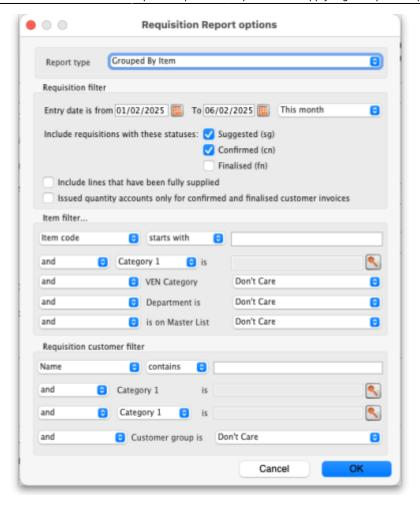
- grouped by item, showing which customers the item was requisitioned by, what has been sent and what is outstanding or
- grouped by customer, showing which items a customer has requisitioned, what has been sent and what is outstanding.

You can access the reports from the *Reports > Requisitions* menu option of by clicking on the *Requisitions* option on the Reports tab of the navigator:



Whichever way you choose, the requisition report options filter is displayed:





Use the **Report type** drop down list to select which type of report you would like: *Grouped by item, Grouped by Item (Pivot table/Excel friendly)* or *Grouped by customer*.

Grouped by item and Grouped by Item (Pivot table/Excel friendly) reports have the same contents, they are just formatted slightly differently. The Grouped by Item (Pivot table/Excel friendly) format is made to be immediately usable as a pivot table in Excel; a blank row between the column headers and the data, no gaps in the data and no total rows (see screenshots below).

The **Requisition filter** settings enable you to select which requisitions you want to include in the reports, based on their entry date (this month so far is set by default but note the quick date selection drop down list and the date pickers to enable quick selection of reporting dates) or status.

If you leave the **Include lines that have been fully supplied** checkbox unchecked, the report will only include lines where not all the stock requested has been sent to the customer i.e. outstanding requisition lines only. If you check the checkbox, all requisition lines will be included in the report.

The **Item filter** section allows you to select which items will appear in the report (only requisition lines for items matching these filters will be included in the report. If you don't set any of these, there will be no filtering by item.

Finally, the **Requisition customer filter** section allows you to select the customers whose requisitions will be included in the report. If you don't set anything in this section, requisitions for all customers will be included in the report.

2025/06/07 10:45 3/4 13.06. Requisition reports

Output

The Type column tells you what type of requisition the information came from:

- **response (from purchase order)**: a requisition created from a purchase order made in the customer's store.
- **response (from requisition)**: a requisition created from an internal order (request requisition) made in the customer's store.
- **response**: a requisition made for the customer in the supplier's store.

The other fields are all self explanatory and are shown in the screenshots below.



Note that all the columns that refer to a quantity of an item (e.g. *Their stock on hand, Quantity requested, Quantity already issued* and *To be supplied*) refer to the **number of units**, not the number of packs.

Examples

These are examples of what the requisition reports like like: **Grouped by item**

		Requisitions grouped by item for requisitions entered from "From date" to "To date"									
Item name	Our stock on hand	Requisition ID	Customer name	Requisition	Status	Туре	Requisition Date	Their stock on hand	Quantity	Quantity already issued	To be Supplied
ALBENDAZOLE, 200mg, tab	5000	1234		R234	sg	request	10/11/17	0	500	100	400
		1235	Metta	R296	16	request	11/11/17	1	22	4	18
		1236	DRC-Mindat	R245	sg	request	04/12/17	20	750	70	680
		1237	DRC-Madupi	R233	sg	request	12/12/17	15	600	450	150
							Total	36	1,872	624	1,248
COTRIMOXAZOLE, 200mg, tab	5000	1234	CPI	R234	sg	request	10/11/17	0	500	100	400
		1235	Metta	R296	16	request	11/11/17	1	22	4	18
		1236	DRC-Mindat	R245	sg	request	04/12/17	20	750	70	680
		1237	DRC-Madupi	R233	sg	request	12/12/17	15	600	450	150
							Total	36	1,872	624	1,24

Grouped by item (Pivot table/Excel friendly))

	Requisitions grouped by item for requisitions entered from "From date" to "To date"												
Item Code	Item name	Our stock on hand	Requisition ID	Customer name	Requisition comment	Status	Туре	Requistion Date	Their stock on hand	Quantity Requested	Quantity already issued	Quantity to be Supplied	
AR33197	ABACAVIR / LAMIVUDINE 60/30 MG CP	10,709	380	Customer 1	From request requisition 97 (Urgent)		Response (from requisition)	26/08/2019	420	300	0	300	
AR33197	ABACAVIR / LAMIVUDINE 60/30 MG CP	10,709	371	Customer 1	From request requisition 91 (urgent)		Response (from requisition)	20/08/2019	420	420	0	420	
AM13020	ACETYLSALICYLIC ACID 100 MG CP	230	320	Customer 1	From request requisition 16	sg		06/08/2019	0	500	0	500	
AM13020	ACETYLSALICYLIC ACID 100 MG CP	230	699	Customer 1	From request requisition 20		Response (from requisition)	10/10/2019	5,243	5,000	0	5,000	
AM13020	ACETYLSALICYLIC ACID 100 MG CP	230	837	Customer 2	From request requisition 24		Response (from requisition)	04/12/2019	620	3,000	0	3,000	

Grouped by customer

Last update:	2025	102	05	10.27

		Requisitions gr									
Customer name	Our stock on hand	Requisition ID	Item name	Requisition	Status	Type	Requisition Date	Their stock on hand	Quantity	Quantity already issued	To be Supplied
Customer 1	5000		ALBENDAZOLE, 200mg, tab	R234		request	10/11/17	0	500	100	400
	4000	1235	COTRIMOXAZOLE, 200mg, tab	R296	sg	request	11/11/17	1	22	4	18
	3000	1236	PARACETAMOL, 500mg, tab	R245	sg	request	04/12/17	20	750	70	680
	2000	1237	AMOXYCILLIN, 500mg, tab	R233	sg	request	12/12/17	15	600	450	150
Customer 2	5000	1244	ALBENDAZOLE, 200mg, tab	R235	sg	request	10/11/17	0	500	100	400
	4000	1245	COTRIMOXAZOLE, 200mg, tab	R297	sg	request	11/11/17	1	22	4	18
	3000	1246	PARACETAMOL, 500mg, tab	R246	sg	request	04/12/17	20	750	70	680
	2000	1247	AMOXYCILLIN, 500mg, tab	R236	sg	request	12/12/17	15	600	450	150

Previous: 13.04. Purchasing reports | | Next: 13.08. Dashboard

From:

https://docs.msupply.org.nz/ - mSupply documentation wiki

Permanent link:

https://docs.msupply.org.nz/reports:requisitions?rev=1738751239

Last update: 2025/02/05 10:27

