18.10. Supplier instructions for submitting tenders via Excel

As a supplier, you may be invited to participate in a tender managed using mSupply. The client may send you a tender template Excel document in xlsx format, which you are expected to complete and submit for evaluation.



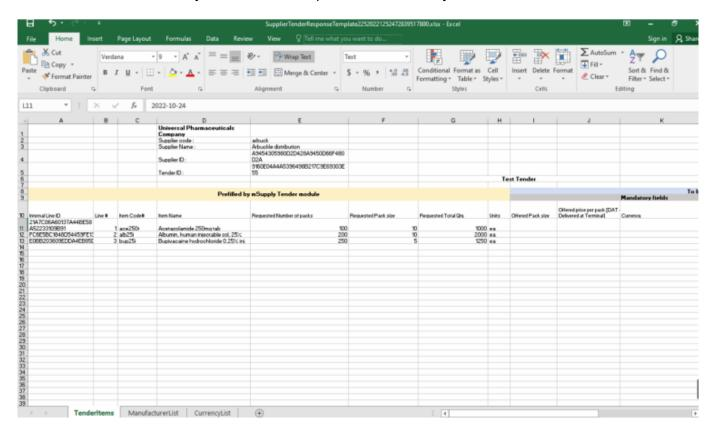
You must use Microsoft Excel to view and edit the tender template. Microsoft Excel 2016 or newer has been tested to work with the tender template xlsx file. Theoretically Microsoft Excel 2007 should be fine, but this has not been tested.

The tender template will look something like this. You can also download a reference template from here:

supplier tender reference template.xlsx

The yellow section contains the item that you may bid for. Do not modify any contents of the yellow section.

The **blue** section is where you can enter the price for the items you wish to bid on.





The currency and the manufacturer column should appear as a dropdown list. View currency pop down list If this doesn't work, please make sure you are using Microsoft Excel and that the version supports xlsx file format. Contact the client if you suspect that the xlsx file is wrong.



Do not change the cell format. If the cell is set to text or number, then it must be left as it is. Changing the cell to a different format will cause issues later with information potentially being lost.



The Excel file has the header row frozen, allowing you to scroll down the list and enter data while still being able to view the corresponding header.

The three worksheets

The Excel template contains three worksheets. **Do not modify the name of the worksheets.**

- **TenderItems:** Main worksheet containing the tender items.
- **ManufacturerList:** Contains the manufacturers that populate the manufacturer dropdown list in the main worksheet. Do not add to the list of manufacturers manually as this list needs to come from your client.
- **CurrencyList:** Contains the available currencies that populate the currency dropdown list in the main worksheet. Do not add to the list of currencies manually as this list needs to come from your client.

Supplier Tender Response file format

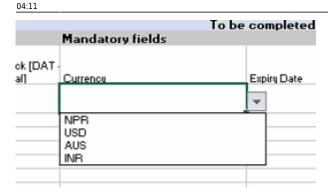
A more detailed information regarding the tender template columns and cells is described below.

Serial number	Column	Field	Description
1	1(D)	Organization name	Pre-filled . Displays the mSupply store's organization, cannot be changed.
2	2(D)	Supplier code	Pre-filled. Cannot be changed.
3	3(D)	Supplier Name	Pre-filled. Cannot be changed.
4	4(D)	Supplier ID	Pre-filled. Cannot be changed.
5	5(D)	Tender ID	Pre-filled. Cannot be changed.

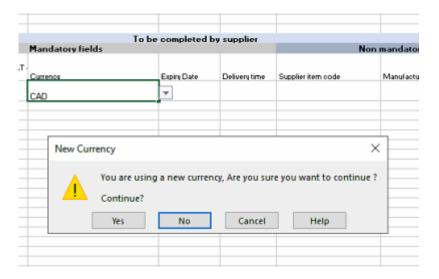
Serial number	Column	Field	Description					
6	10(A)	Internal Line ID	Pre-filled. Cannot be changed.					
7	10(B)	Line #	Pre-filled. Cannot be changed.					
8	10(C)	Item Code#	Pre-filled . Fixed by the tender, cannot be changed.					
9	10(D)	Item Name	Pre-filled . Fixed by the tender, cannot be changed.					
10	10(E)	Requested Number of Packs	Pre-filled . Cannot be changed. 30 alphanumeric characters.					
11	10(F)	Requested Pack size	Pre-filled. Cannot be changed.					
12	10(G)	Requested Total Qty	Pre-filled Cannot be changed.					
13	10(H)	Units	Pre-filled . The unit the quantity is measured in e.g. tablet, mL, g, bottle, vial, ampoule					
14	10(I)	Offered Pack Size	Mandatory . Number greater than zero (default = 1). The pack size (number of units in one pack) you are offering.					
15	10(J)	Offered Price per Pack [DAT - Deliver at Terminal]	Mandatory. The price you are offering for each pack.					
16	10(K)	Currency	Mandatory. The currency of the quoted price. Choose the required currency from the dropdown list. If the currency does not exist, enter the new currency here manually.					
17	10(L)	Expiry Date	Mandatory . Expiry date of the quoted product, which can be a specific date or an expiry from delivery (e.g. 12 months). This field can be plain text.					
18	10(M)	Delivery Time	Mandatory . Estimated time between the goods leav the supplier's premises and delivery to the customer (.e.g. 5 months).					
19	10(N)	Supplier Item Code	Optional. Your supplier item code, if any.					
20	10(O)	Manufacture Name	Optional. Choose the required manufacturer from the dropdown list. If the currency does not exist, enter the new manufacturer here manually.					
21	10(P)	Comments	Optional . Enter any comments that should be considered in the evaluation process (e.g. brand provided, quote only applicable if all needle sizes are awarded etc.).					

Currency

This specifies the currency for your quote, which is set for each item. Select an available currency from the dropdown list.



If the required currency is missing, it means the client has never handled this currency in mSupply before. You may enter the new currency in this column using the appropriate three letter abbreviation from this link: Currency Abbreviation.



The example above shows Canadian Dollars (CAD) is being quoted for this item. Excel will alert you that this is a new currency. Click OK to continue with the new currency.



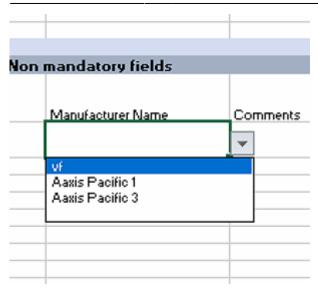
On your next tender with the same client, your currency of choice should already be present on the spreadsheet.

Manufacturer

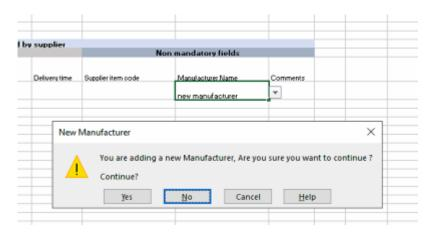
The name of the manufacturer can be chosen from the drop-down list. Typing the first few characters of the manufacturer's name will show a list of matching manufacturers. Click to select one.



If the manufacturer drop down list shows, the it is a good sign that your Microsoft Excel is OK.



If the manufacturer does not exist, this means that the client has never processed drugs from the manufacturer that you wish to bid with. Similar to the currency column enter the new manufacturer name and the excel will confirm if you want to continue.





Chances are on your next tender with the same client, you manufacturer of choice will be present on the excel.

Entry rules

• Leave the row empty / unfilled if you choose not to bid for the item.



• Multiple bids for the same item is allowed by copying and pasting the entire row. The "Internal Line ID" must be part of the copy as it is very important.

update: tender_management:supplier_responding_to_tender_via_excel https://docs.msupply.org.nz/tender_management:supplier_responding_to_tender_via_excel?rev=1647317469 04:11

							le	st lender		
	Prefilled by mSupply Tender module							Ma		
	Premied by modphy Pender module									
Internal Line ID	Line#	item Code#	Item Name	Requested Number of packs	Requested Pack size	Requested Total Qty	Units	Offered Pack size	Offered price per pack [DAT Delivered at Terminal]	Cur
21A7C06A60137A44BE58 A52233109B91		1 ace250t	Acetazolamide 250mg tab	100	10	1000	ea			
FC6E5BC1848D54459FE13		2 alb25i	Albumin, human injectable sol, 25%	200	10	2000	ea			
E0BB203609EDDA4EB850		5 bup25i	Bupivacaine hydrochloride 0.25% inj	250		1250	ea			
E0BB203609EDDA4EB850		4 bup25i	Bupivacaine hydrochloride 0.25% ini	250		1250	ea			
E0BB203609EDDA4EB850		3 bup25i	Bupivacaine hydrochloride 0.25% inj	250	5	1250	ea			
										_

• Line number is not important and doesn't need to be in any order.

ú			
			Prefilled by
	Line#	Item Code#	Item Name
	1	ace250t	Acetazolamide 250mg tab
3	2	alb25i	Albumin, human injectable sol, 25%
C	5	bup25i	Bupivacaine hydrochloride 0.25% inj
Е	4	bup25i	Bupivacaine hydrochloride 0.25% inj
C	3	bup25i	Bupivacaine hydrochloride 0.25% inj
1			1

Tender Submission

Enter your bid, save it and email the xlsx file to the client as guided.

https://docs.msupply.org.nz/ - mSupply documentation wiki

https://docs.msupply.org.nz/tender_management:supplier_responding_to_tender_via_excel?rev=1647317469

Last update: 2022/03/15 04:11

